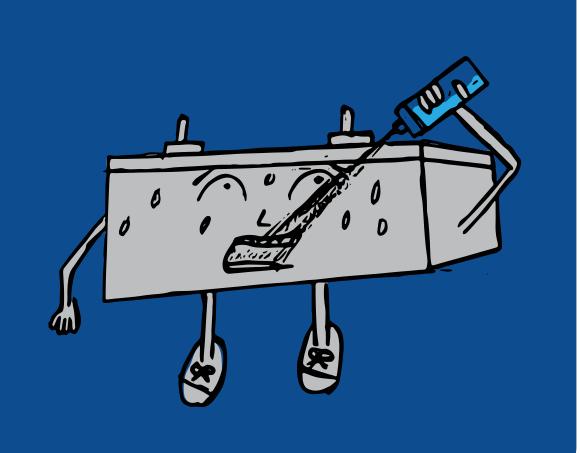
HOW TO PROPERLY MAINTAIN YOUR BATTERY



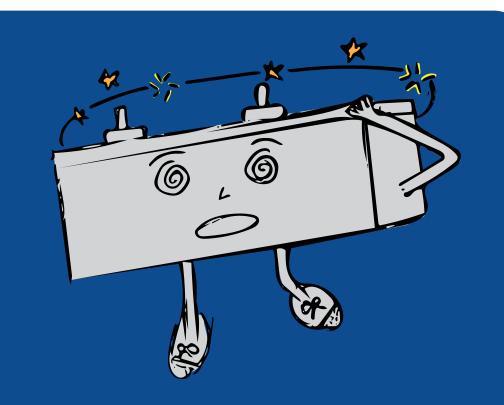
Watering

- Proper Water Level: 1/8" below vent well
- Water Quality: Only use deionized water or water free from high impurity levels (<100 parts/million)
- Weekly: Check water level after a charging cycle
- Bi-Monthly: If watering system present, manually check cell's water level and watering system functionality



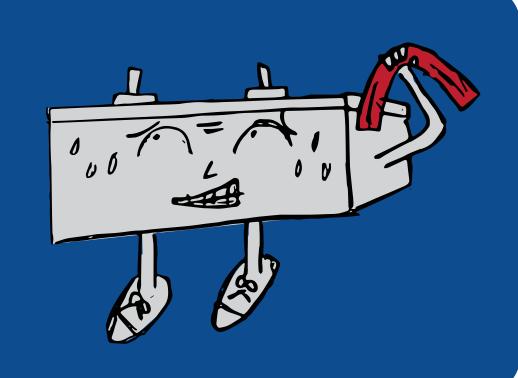
Equalizing (EQ)

- Ensure charger is properly programmed and sized for the battery
- Every 5th charge, run a full equalizing cycle
- Batteries must **rest after charge**; resting period ≥ charging period




Temperature

- Operating/charging temperature range: 60° 100° F
- Delay charging if battery is outside of safe temperature range
- Do not leave batteries in cold storage area when not in use



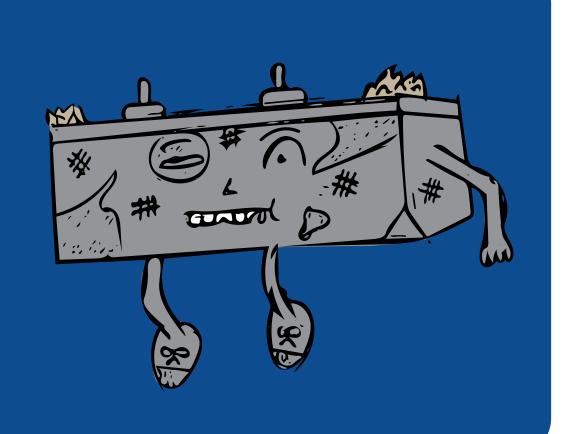
Discharging

- Batteries are designed to discharge up to 80% of their total stored energy
- Irreversible damage occurs when >80% of energy is discharged
- Always recharge when low battery indicator turns on



General Maintenance

- Top of battery should always be kept clean, dry, and free of metallic items
- Every month, you should:
 - Inspect and clean top of battery
 - Inspect cables and charging plugs



For Additional Information

For more information on battery maintenance, warranty policies & informational videos; use your smart device's camera to scan the QR code or follow the link below.

www.exide.com/en/MotivePower-UserInformation

